# Logistics – Reststop Supply Friday Distribution Sheets with Truck Loading

- Truck Loading / Unloading is covered on the next 2 pages.
- Gear distribution at the church starts after that.

Reststop Captains	updated 4/7/2024				
Location>	Uvas Reservoir	HENRY COE	SAN MARTIN	Gilroy Hot Springs	Christmas Hill Park
Captain	Barry and Janet Chaffin	Holly Wong	David Adler	Roy West	Melanie Clark
Cell Phone	(408) 592-0431	(408) 505-6558	(408) 230-7164	(408) 219-9370	(408) 466-1982
Email	barry@chaffin.org	cyclinggirl505@gmail.com	dave@dlainstruments.com	roywest1952@yahoo.com	melaniekclarke@gmail.com
Supporting Routes	Orange, Blue, Green	Orange	All	Orange, Blue	All
Estimated Riders	850	210	1000	550	1000
Busy Hours	10:30AM - 4:30PM	10:30AM -2PM	9AM - 1:00	8AM - 10:30AM	11:30AM - 5:30PM
Estimated Time					
back at Christmas	5PM	3PM	2PM	12 noon	
Hill Park					

http://www.bikemaster.org/tb/index.htm

Don Axtell has master copy Updated 4/7/2024

#### Loading / Unloading the Truck



#### Goals –

- Do not do any more work than we have to
- Only take from shed what we will be using
- Only move items once
  - From shed straight into the truck
  - From truck straight to the reststop space
- Heavy items should move the shortest distance
- Unload the truck in the reverse order of loading

## Loading the Truck – Friday Morning at the Shed

Sheet #	Items	Quantity	Notes
#	Et	Needed	
	First it	ems into 1	truck for loading
	food service bins	5	(#s 1,4,5,6,7) - fragile
15	food service dispensers	4	(#s 1,4,5,6) - fragile
	food box supports	all	
	food bin supports	7	
	ice chests	all	
	igloos	all	
14	stirrer, long wooden	1	for Christmas Hill lemonade
	white plastic tables	5	can leave in truck, unload at Christmas
	Box for Help Desk	1	can leave in truck, unload at Christmas
	8ft x 4" diam. Tube	1	can leave in truck, unload at Christmas
	8ft PVC poles	4	can leave in truck, unload at Christmas
13	box of small signs	1	can leave in truck, unload at Christmas
	bundle of 11 10'poles	1	can leave in truck, unload at Christmas
	wooden supports, 4ft	6	can leave in truck, unload at Christmas
	striped bag, 4ft long	1	can leave in truck, unload at Christmas
	purple bag, 4ft long	1	can leave in truck, unload at Christmas
	double-brick wood base	8	can leave in truck, unload at Christmas
	container with all utensils	1 box	distributed in the UTENSIL buckets
	buckets, UTENSILS	5	preloaded for each reststop
	buckets, WASTE	5	
12	buckets, WATER	7	
	hot water dispensers	4	will be 4 left in shed
	plastic tub, empty	5	
	Roller, with 150' hose	1	
11	tub with hoses	1	
TT	buckets, hose parts	1	
	water trees	1	will be 3 left in shed
	plastic trash cans	all (5)	each reststop plus Christmas, no lids
	ground covers, 10x12	3	camoflague color
	bricks, for food prep tent	8	4 each for Coe, Christmas
10	door mats	all (5)	
10	food prep (6) wall boxes	1	
	food prep (4) wall boxes	4	1 box left in shed
	10x10 pop-ups	all (12)	spare parts bag should be left in shed

1		<u> </u>		Т
	Sheet #	Items	Quantity Needed	Notes
		wash pan sets	5	with permit packs
1	9	reststop site boxes	6	already checked and pre-loaded
1		logistics site boxes	1	filled with spare parts
		fire extinguisher	3	
1		coffee pots, electric 100-cup	3	for GHS, San Martin
		coffee pots, electric 30-cup	2	for GHS, San Martin
		60 qt. pot with cooker inside	4	one left in shed
	8	30qt. Pot & cooker in a box	0	2 left in shed
1		Small metal pot	4	for hot water transfer
1		propane gas tanks	4	3 left in shed
1		100 ft electric cord	2	
1		trash frames	all	
1	7	wrist band signs	5	
1		Folding signs (Blank)	8	other signs are left in the shed
1		bike rack long poles	all (53)	take all
1	6	bike rack legs	all (212)	take all
1		bike rack wooden slats	all (68)	take all
1		canopy joint boxes	9	1-10x10, 8-10x20
1	-	canopy tarps (gray)	9	1-10x10, 8-10x20
1	5	canopy long poles	Most	leave the bundles marked Spare
1		concrete cans	all (70)	take all
1		first aid kits	all (20)	for SAG (14), Reststops (6)
		bike floor pumps	all (27)	SAG (15), Reststops (10)
	4	SAG magnetic signs	1 box	for SAG
	4	safety vests	1 box	for parking
		safety flags	1 box	for parking
1		box of STOP signs	1 box	for parking
1	3	food committee boxes	all	marked with Pat / Food
1		broom	2	for San Martin, Uvas
1		6 ft ladder	2	for San Martin, Uvas
1	2	wooden stool	1	for San Martin
1		dolly, flat, 4-wheels	1	may be used to help move gear
1		hand truck	2	may be used to help move gear
1	1	reststop signs	6	

Last item into truck, so it can be first item out

## Set Up at the Church on Friday



8:00 – shoppers drop off food items

9:00 – other Food helpers start to arrive and begin to sort the food for each reststop

11:00 – Big truck arrives

Get boxes to the Food area first

11:00 – tables/water/ice arrives

11:00 to 1:00 – create separate piles of gear for each reststop

1:00 reststop supplies can be picked up

3:00 – all done, hopefully

## 1 – Reststop Sign Placement



Reststop Captain	Barry Chattin	Holly Wong	David Adler	Roy West	Melanie Clarke	Judy Kane
Signs	Uvas Reservoir	Henry Coe	San Martin	Gilroy Hot Springs	Christmas Hill Park	Gilroy High School

#### 2 - Hand Trucks / Dollys





Coyote Valley & San Martin – to haul bottled water

Coyote Valley & San Martin

Gavilan College – for the lemonade

Hand Truck/Dolly, Ladders	Uvas Reservoir	Henry Coe	San Martin	Gilroy Hot Springs	Christmas Hill Park	Gilroy High School	
Broom	1	already has	1				
6 ft ladder	1		1				
Hand Truck	1		1				
Wooden stool			1				
Dolly, flat, 4 wheels	1						

Hand trucks can be used for helping in hauling other gear before going to designated reststop

#### 3 Food Committee Bins and Boxes



Next to the table

## 4 – Parking, SAG, Safety









Parking, SAG, Safety	Uvas Reservoir	Henry Coe	San Martin	Gilroy Hot Springs	Christmas Hill Park	SAG	Parking	Safety
First Aid Kit, <b>BLACK</b> boxes	1	1	1	1	1		1	
First Aid Kit, <b>RED</b> boxes						14		
Floor Pumps	2	2	2	2	2	15		
SAG magnetic signs						1 box		
Safety vests							12	40 (*)
Safety flags							12	40 (*)
STOP/SLOW hand-held signs							6	4 (*)

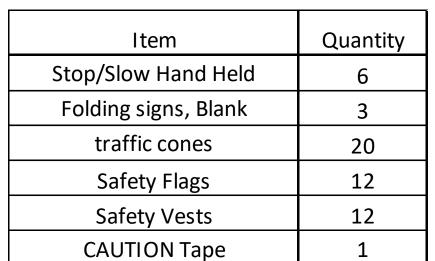
4A – Gilroy High School Parking Supplies
















To be dropped off on Princevalle St at Gilroy High School, at 5:45 AM

#### 4B – SAG Supplies







Item	Quantity
SAG magnetic signs	full box
First aid kits (RED)	14
bike pumps	15
one 10x10 popup	1

The SAG captain will pick these up Friday at the Church

4C - Safety Supplies







Item	Quantity
Stop/Slow Hand Held	4
Safety signs	all
Safety Flags	40
Safety Vests	40



Safety chair has already picked up these Safety items 5 - Canopies







Canopy	Uvas Reservoir	Henry Coe	San Martin	Gilroy Hot Springs	Christmas Hill Park	Gilroy High School	Logistics	SAG
10 x 10 Flat Top Joint Box			1					
10 x 20 Flat Top Joint Box			1					
10 x 20 Ridge Top Joint Box	2		1	1	1		2	
20 x 20 Ridge Top Joint Box		1						
Gray Canopy of correct size	2	1	3	1	1		2	
6 ft poles	8	6	14	4	4		8	
7 ft poles	4		2	2	2		4	
10 ft poles	14	12	18	7	7		14	
Concrete Cans (70 total)	12	6	16	6	6		12	
Joint/Pole Color	Brown, Purple	Gold	Yellow, Bright Orange, Blue	Green	Mustard Yellow		Black, Dark Orange	

## 6 - Bike Racks





Wooden bases are not needed if you can push the legs down into the ground/grass

Bike Racks	Uvas Reservoir	Henry Coe	San Martin	Gilroy Hot Springs	Christmas Hill Park	Gilroy High School	Total
Top Pipe	10	3	12	6	12	8	51
Legs	40	12	48	24	48	24	196
Bases	20	6	24	12	24	16	102

## 7 – Other Signs & Trash Frames



There are many extra signs in the shed. Only take what we need.



Trash Frames	Uvas Reservoir	Henry Coe	San Martin	Gilroy Hot Springs	Christmas Hill Park	Gilroy High School					
PVC Trash Frames	5	3	6	4	6	2					
		trash bags and clips are already included in the site supply box									
Other Signs	Uvas Reservoir	Henry Coe	San Martin	Gilroy Hot Springs	Christmas Hill Park	Gilroy High School					
Folding Sign - "Wrist Band"	1	1	1	1	1						
Folding Sign - Other	1 (blank)	1 (blank)	1 (blank) 2 directional	1 (blank)	1 (blank)	3 (blank)					

#### 8 - Pot & Cooker







Pot & Cooker	Uvas Reservoir	Henry Coe	San Martin	Gilroy Hot Springs	Christmas Hill Park	Gilroy High School	
Fire extinguisher	1	1	1				
Electric coffee pots, large			2	1			
Electric coffee pots, small			1	1			
Big (60-qt) Pot, Cooker inside	1	1	1	1			
Small (30-qt) Pot & Cooker in box							2 spare
Small pot for hot water transfer	1	1	1	1			
Propane Gas Tank	1	1	1	1			3 empty
Electric cord			1 (100')			1 (50')	
STTS charging table						1	

Burner and all small parts are stored inside the big (60-gal) pots Burner for small (30-gal) pots are in a separate box

#### 9 – Wash Pan Sets & Supply Boxes





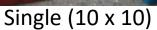
Wash Pan Sets (all sets come inside 2 boxes) (includes Permits packs)

Site Supply Boxes -Trash bags, tools, sharpies, tape, sunscreen, etc

Wash Pans & Supply Boxes	Uvas Reservoir	Henry Coe	San Martin	Gilroy Hot Springs	Christmas Hill Park	Gilroy High School
Wash Pan Sets	1	1	1	1		
SiteSupply Box	1	1	1	1	1	1

#### 10 – Pop-Ups and Food Prep Tents







Double (10 x 20)



1 - Clothing 1 - Pizza

1 - DJ

PopUps & Food Prep Tent	Uvas Reservoir	Henry Coe	San Martin	Gilroy Hot Springs	Christmas Hill Park	Registration	SAG
Plastic trash cans	1	1	1	1	1	2	
Camoflague ground covers 10x12		1			1		
Bricks to hold down floor		4			4		
Door mat	1	1	1	1	1		
Mesh Wall Kit - single/4 walls	1	1		1	1		
Mesh Wall Kit- Double/6 walls			1				
10 x 10 Pop-Up	2	1	2	2	3	4 (*)	1
Pop-Up #s Assigned	3,4	12	2, 10	8,9	from Registration	5,6,7,11	1

#### 11 - Water Tree and Hoses

All of the small parts are already in the orange water tool bucket

The other reststops do not need a water tree or hoses

Water Tree & Hoses	Uvas Reservoir	Henry Coe	San Martin	Gilroy Hot Springs	Christmas Hill Park	Gilroy High School
water tree, with 16x16 block					1	
Total hose length needed, feet					140	
Roller, with 150 ft hose					1	
Tub, with hoses					2	
orange bucket with parts					1	

#### 12 - Buckets & Utensils



Food/Utensil buckets are preloaded, and just need to be delivered to each reststop.





Buckets & Utensils	Uvas Reservoir	Henry Coe	San Martin	Gilroy Hot Springs	Christmas Hill Park	Gilroy High School			
Utensils need to be put into the UTENSILS bucket first									
Bucket - <b>UTENSILS</b> - pre loaded	1	1	1	1	1				
WASTE Water Bucket	1	1	1	1	1				
Bucket - to Haul <b>WATER</b>	1	3	1	1	1				
Hot Water Dispenser	1	1	1	1					
Plastic Tub - Large (empty)	1	1	1	1	1				

#### 12A - Utensil Bucket Contents



Utensil Bucket	Uvas Reservoir	Henry Coe	San Martin	Gilroy Hot Springs	Christmas Hill Park	Gilroy High School	Total
Thermometer for ice chest	1	1	1	1	1		5
Yellow teaspoon measure	1	1	1	1	1		5
Kitchen Knives	6	6	6	6	6		30
Scissors	2	2	2	2	1		9
Sandwich spreaders	6	4	6	4	4		24
Rubber spatulas/scrapers	6	4	6	4	4		24
Can Opener	1	1	2	1	1		6
Gatorade Stirrer	2	2	2	2	2		10
scoop for crushed ice	1	1	1	1	1		5
small wooden block	1	1	1	1	1		5

20

#### 13 TB Photo Banner, Finish Line, Help Desk

TB Photo Banner & Help	
Desk	
white plastic tables	3
Box for Help Desk	1
Photo banner, 8ft x 4" diam. Tube	1
Frame, 8ft PVC poles	4
box of small signs	1
Finish Line	
white plastic table (5' x 3')	2
metal poles, 10 ft long	bundle of 11
wooden supports, 4ft long	6
Striped bag with blue flexible tubes	1 bag
purple bag with flexible tubes	1 bag
Double-brick wood base	8

Box of cow bells

Leave in truck, unload at Christmas Hill Park





Crushed ice 20 lbs





Each igloo gets one block of ice (leave plastic on)



Ice chests might first go to food chair, to be filled with wraps and potatoes.

Igloos & Ice Chests	Uvas Reservoir	Henry Coe	San Martin	Gilroy Hot Springs	Christmas Hill Park	Gilroy High School	Total
Igloo - 5 Gallon	10	5	12	7	4		38
Ice Chests	5	4	5	4	7		25
Long wooden stirrer for Lemonade					1		1

- Put a block of ice inside each igloo. Leave the plastic on for now
- Crushed ice goes to Food, to keep potatos and wraps cold

## 14A Christmas Hill Park Lemonade Stand Supplies



#### 15 - Bins and Wooden Supports





Bins & Wooden Supports	Uvas Reservoir	Henry Coe	San Martin	Gilroy Hot Springs	Christmas Hill Park
wooden Food Box Support	4	4	4	4	
wooden Support for 4 Food Bins	2	2	2	1	
Box, Food Service - 4 Bins	2	2	2	1	
Box, Food Service - 4 Dispensers and Base	1	1	2	1	
Box Number, Bins	1,5	2,3	6, 7	4	
Box Number, Dispensers	5	2	1, 6	4	

Box numbers are assigned to each reststop. \*Henry Coe (#2,3) already has theirs.

#### 16 - Tables, Traffic Cones, and Bottled Water



Bottled Water, 1 Gallon

Bottled Water Returned

**156** 

6

They will buy They will buy

their own

(100)

0

their own

(200)

162

0